Subject Code: R13212/R13 Set No - 1 I B.Tech II Semester Supplementary Examinations Dec./Jan. – 2015/2016 ELECTRICAL CIRCUITS ANALYSIS-I (EEE)

Time: 3 hours

Max. Marks: 70

Question Paper Consists of **Part-A** and **Part-B** Answering the question in **Part-A** is Compulsory, Three Questions should be answered from **Part-B** *****

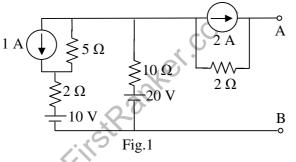
PART-A

- 1. (a) State Kirchhoff's laws. What are its limitations?
 - (b) Define phase angle and phase difference.
 - (c) A series RLC circuit has R=80 ohms, L=100 μ H, C=0.3 μ F. Find the resonant frequency and current at resonance if the supply voltage is 10 V.
 - (d) State Faraday's laws of electromagnetic induction.
 - (e) Write the properties of dual networks.
 - (f) State compensation theorem.

[4+4+4+3+3]

PART-B

- 2. (a) Explain the star-to-delta and delta-to-star transformation for a resistive network.
 - (b) Find a single source equivalent at the terminals of a circuit shown in fig.1



[8+8]

- 3. (a) Two coils A and B are connected in series across a 240 V, 50 Hz supply. The resistance of coil A is 5 ohms and inductance of coil B is 0.015 H. If input from the supply is 3 kW and 2 kVAr, find the resistance of coil B and inductance of coil A. Also calculate voltage across each coil.
 - (b) A resistance R, an inductance L=0.01 H, and a capacitance C are connected in series. When a voltage $v = 400 \cos(3000t - 10^0)$ volts is applied to the series combination, a current flowing is $i = 10\sqrt{2} \cos(3000t - 55^0)$ amperes. Find R and C.

[8+8]

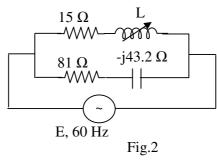
4. (a) Show that resonant frequency ω_n of RLC series circuit is geometric mean of lower and upper half-frequencies ω_1 and ω_2 .

Page 1 of 2

Subject Code: R13212/R13

Set No - 1

4. (b) Find the value of L so that the circuit shown in fig.2 resonates.

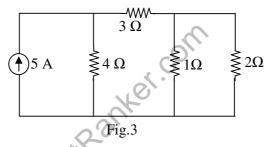


[8+8]

- 5. (a) Explain the dot convention in coupled circuits.
 - (b) A magnetic circuit consists of an iron ring of mean circumference 80 cm with crosssectional area of 12 cm² throughout. A current of 2A in the magnetizing coil of 200 turns produce a total flux of 1.2 m Wb in the iron. Calculate: (i) the flux density in the iron (ii) the absolute and relative permeability of iron (iii) the reluctance of the circuit.

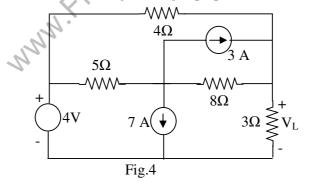
[7+9]

- 6. (a) Explain the procedure to form the tie-set matrix of the given network. Discuss the advantages of tie-set matrix.
 - (b) For the network shown in Fig.3, obtain the fundamental cut-set matrix.



[8+8]

- 7. (a) State and explain the Maximum power transfer theorem.
 - (b) Find V_L in the circuit shown in fig.4, using superposition theorem.



[8+8]

Page 2 of 2